

# CTI-CFF M&E Reports Compilation RPOA 2.0 TWGs and GWGs

Activities | Policy | Human Resources


04 November 2024 Manado, Indonesia Prepared by: Cristel N. Amarillo A/g M&E Manager | Program Services

## Regional Plan Of Action (RPOA) 2.0





#### **OBJECTIVES** — 7 TARGETS







#### RPOA 2.0 Log Frame

#### Answers:

- •WHO --- which TWGs are responsible for specific targeted outputs and outcomes?
- •WHAT --- Which RPOA 2.0 indicators are not being met?

В	C	D	E	F	G	Н	I	J	ŀ	CCA	Y.	О
		(	Objective A	7	r CC∧ ▽	EAF! ▼	Seasco 🔻	TS -	Mi			₩
		Outcome A1		Indicator A1 (1)	Yes	No	No	No	Yes			Indicator B1.1 (1)
		Outcome A1		Indicator A1 (2)	Yes	No	No	No	Yes	□ □ □ Acconding □ □ □ □ Decconding		Indicator B1.1 (2)
				Indicator A1.1 (1)	No	Yes	No	No	Yes	Z V Ascerding	1	Indicator B1.1.1 (1)
				Indicator A1.1 (2)	No	Yes	No	No	Yes	By color: None		Indicator B1.1 (2)
			Output A1.1	Indicator A1.1 (3)	No	Yes	No	No	Yes		.2	Indicator B1.1.2
				Indicator A1.1 (4)	No	Yes	No	No	Yes	Filter	3	Indicator B1.1.3 (1)
				Indicator A1.1 (5)	Yes	No	No		No	By color: None		Indicator B1.1.3 (2)
				Indicator A1.2 (1)	Yes	Yes	Yes	Yes	Yes		4	Indicator (1)
			Output A1.2	Indicator A1.2 (2)	No	Yes	Yes	Yes	Yes			Indicator (2)
_	Target A1			Indicator A1.2 (3)	No	Yes	Yes	Yes	Yes		5	Indicator (1)
		Outcome A1.1.1		Indicator A1.1.1 (1)	No	No	Yes		Yes	Search		Indicator (2)
Logical				Indicator A1.1.1 (2)	No	No	Yes		No	✓ (Select All)		Indicator
Frame	Regional			Indicator A1.1.1.a (1)		Yes	Yes	Yes	Yes	- No		Indicator (1)
(RPOA 2.0)	Activity		Output A1.1.1.a	Indicator A1.1.1.a (2)		Yes	Yes	Yes	Yes		l.a	Indicator (2)
	A1.1			Indicator A1.1.1.a (3)		Yes	Yes	Yes	Yes			Indicator (3)
Equation			Output A1.1.1.b	Indicator A1.1.1.b (1)		No	Yes	No	Yes		l.b	Indicator (1)
used is			<u>-</u>	Indicator A1.1.1.b (2)		No	Yes	No	Yes			Indicator (2)
multiple				Indicator A1.2.1 (1)	No	No	No	No	Yes			Indicator
IF=(OR		Outcome A1.2.1		Indicator A1.2.1 (2)	No	No	No	No	No			Indicator
True, Yes,				Indicator A1.2.1.a (1)		No	No		No		2.b	Indicator 1
No)				Indicator A1.2.1.a (2)		No	No	No	No	Clear Filter		Indicator N
			flutnut Al 7 l a	Indicator A1 2 1 a /2\	I'NT∞	XI.	Ma	M.	NI.	Clear Filter	I o	Indicator

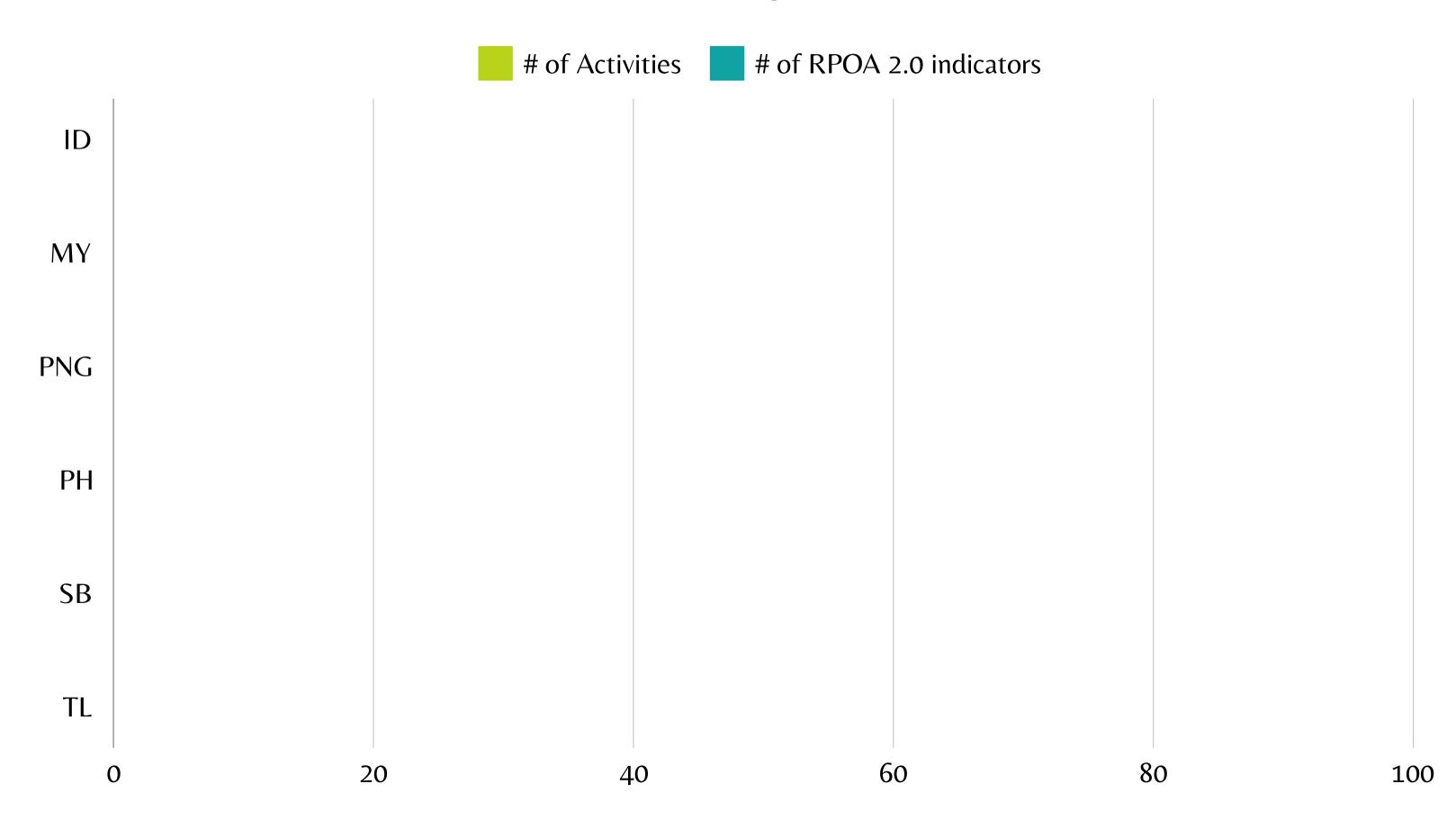
# Monitoring Report

Data sources: SOM-18 country updates, NCC, respective focal points, and document analysis

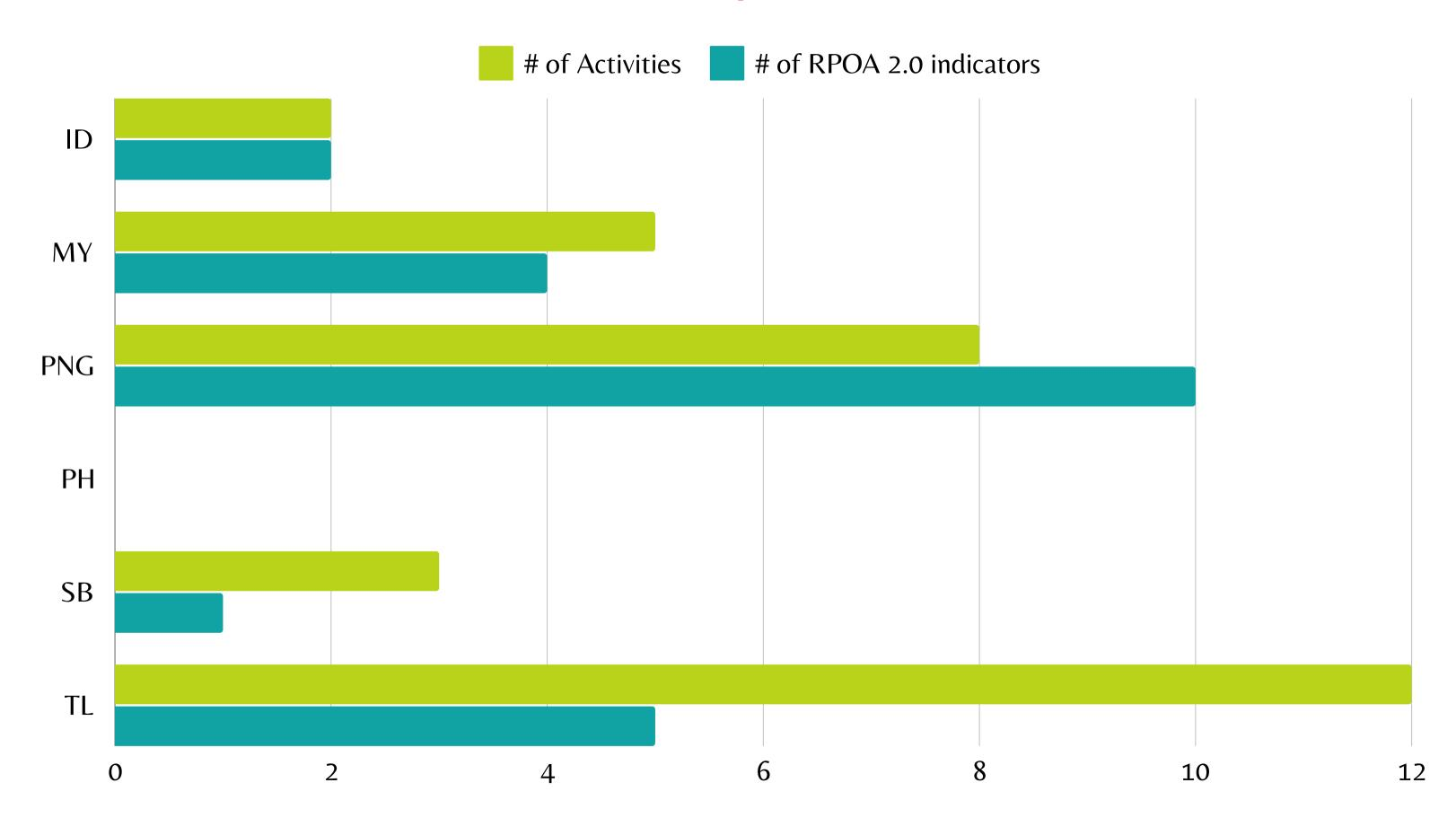
Data verification: TWG meetings, GWG meetings, formal email exchange

# Governance Working Groups

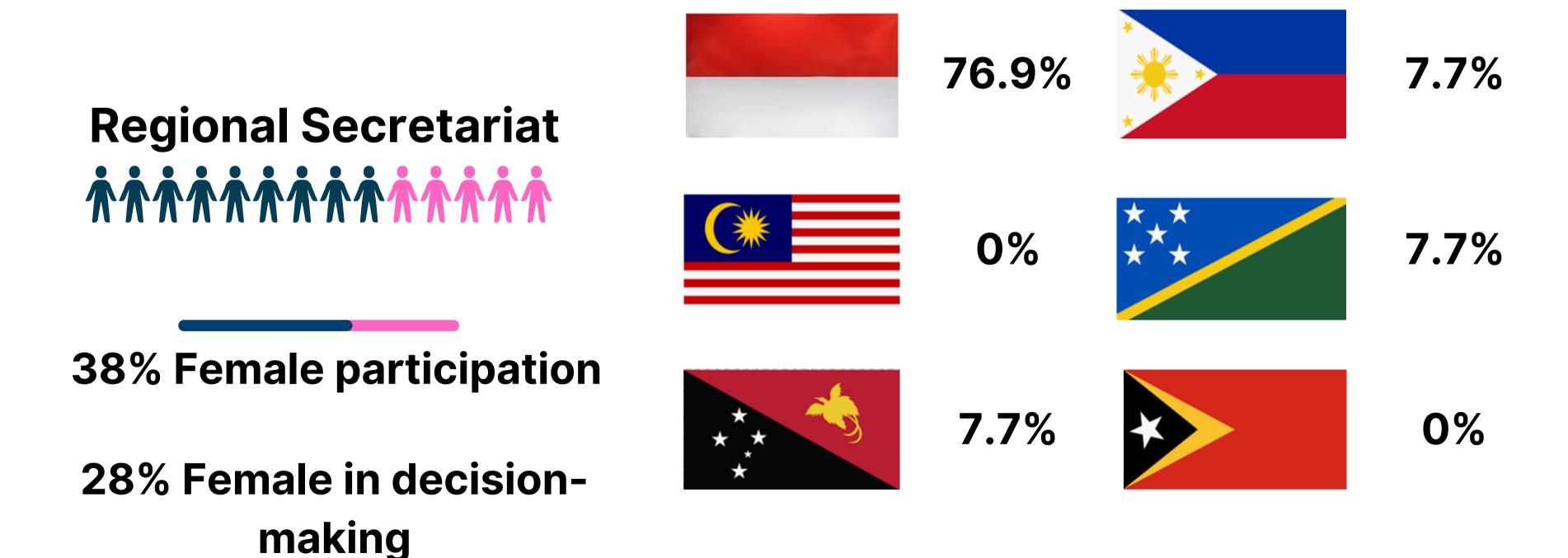
#### MEWG-related SOM-18 updates from the CT6



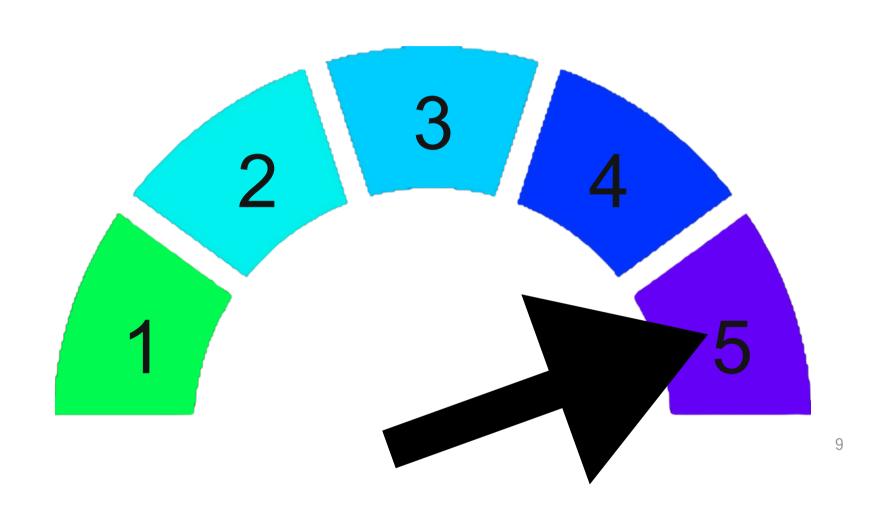
#### WLF-related SOM-18 updates from the CT6



#### M&E for GESI human resources



## M&E for Policy



- Dedicated governing body/personnel
- Sustainable funding
- Framework/guide rules
- Published action plans
- Updated accomplishment reports

However, it should be noted that this score does not cover factors involving Governance, Enforcement, and Management Effectiveness. A tool for that can be developed later on.



#### Indonesia

 Ratified the Convention on the Elimination of All Forms of Discrimination Against Women (CEDAW) through Law No. 7/1984

The Ministry of Women Empowerment and Child Protection

 National Gender Mainstreaming Policy (Presidential Instruction No. 9 of 2000)



• The Federal Constitution of Malaysia prohibits discrimination based on gender. Federal Constitution. Article 8(2).

• The National Policy on Women and Action Plan aim to integrate women into all sectors of development.





• The Magna Carta of Women (Republic Act No. 9710) is a comprehensive women's human rights law.

• The Gender and Development (GAD) Budget Policy mandates that at least 5% of government agency budgets be used for gender-responsive programs.

• Philippine Commission on Women.



- The National Policy on Gender Equality and Women's Development 2016-2020 seeks to promote women's rights and gender equality.
- Solomon Islands Ministry of Women, Youth, Children and Family Affairs.



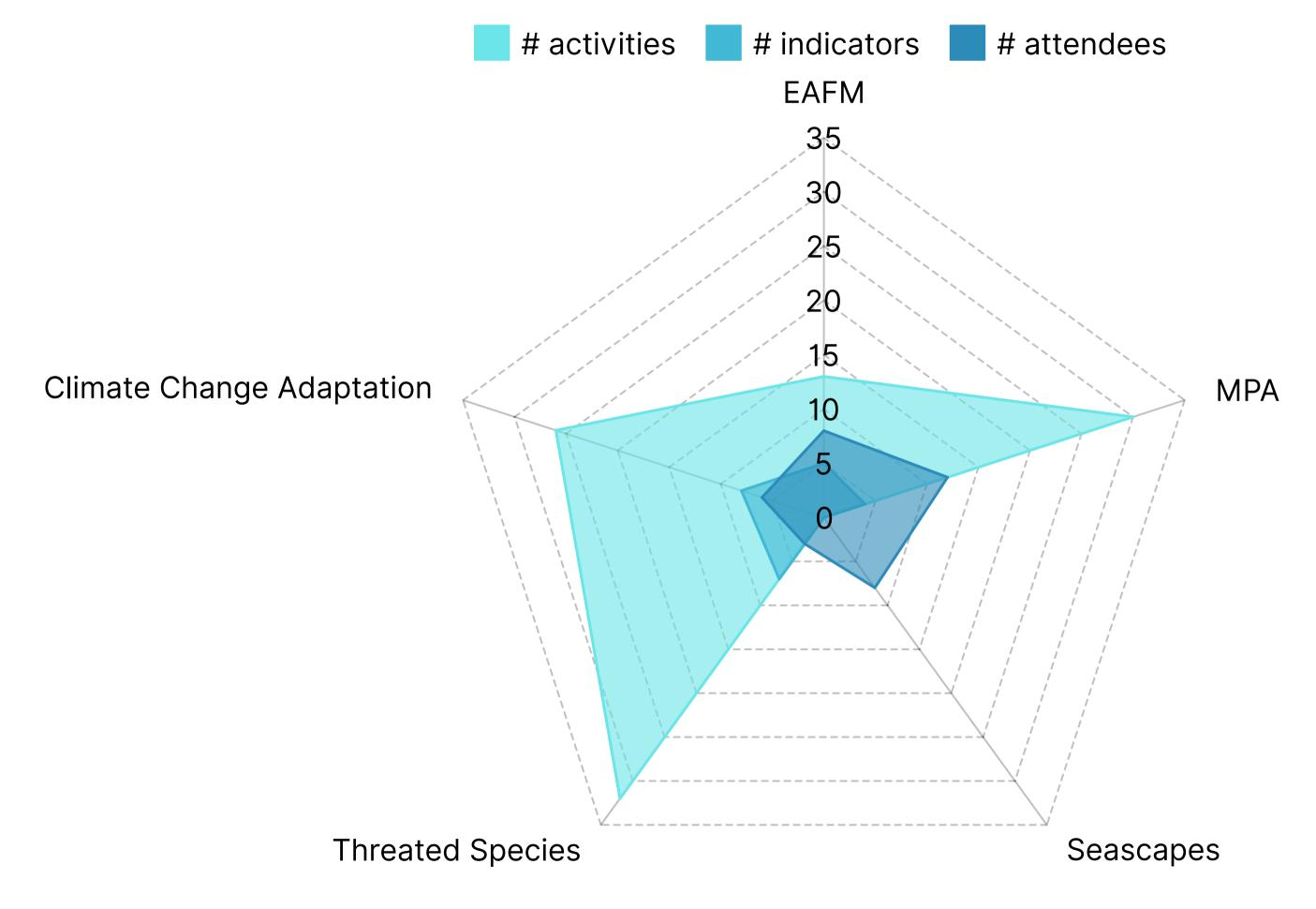
• Timor-Leste has ratified CEDAW and implemented the Law No. 7 Against Domestic Violence in 2010.


• The National Action Plan on Gender-Based Violence outlines strategies to combat violence against women (2012).

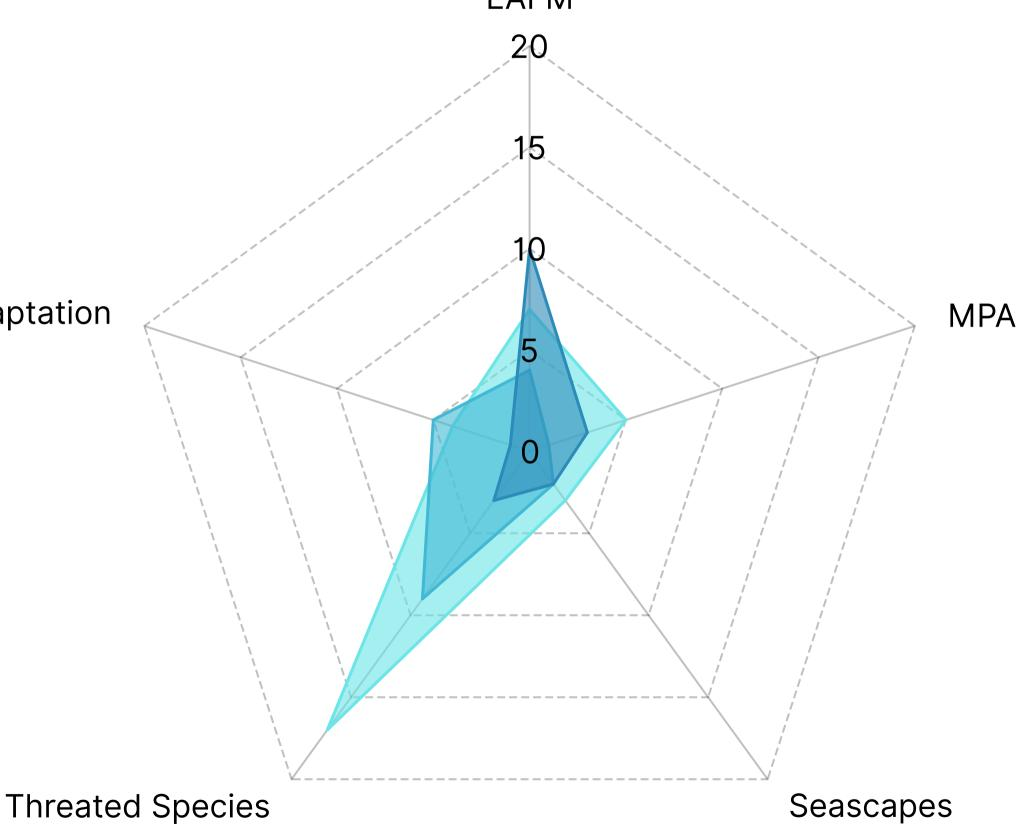
# Technical Working Groups

#### M&E for Activities | Human resources



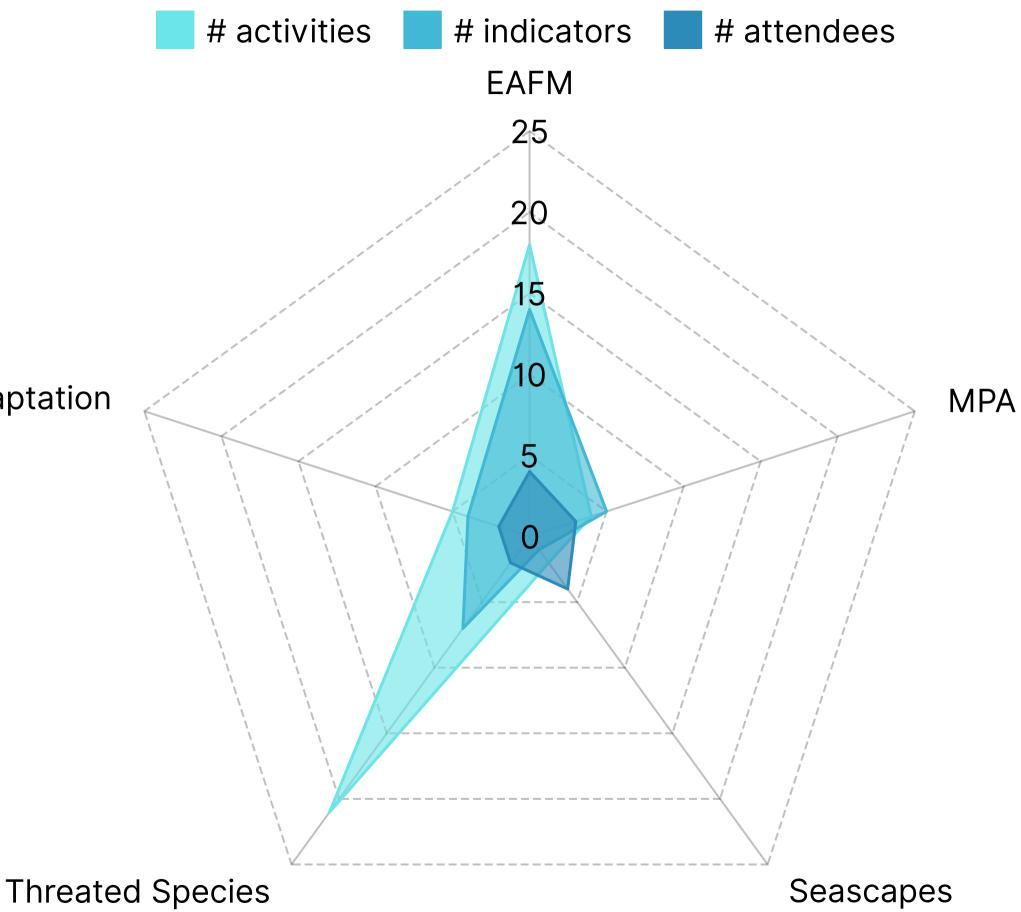








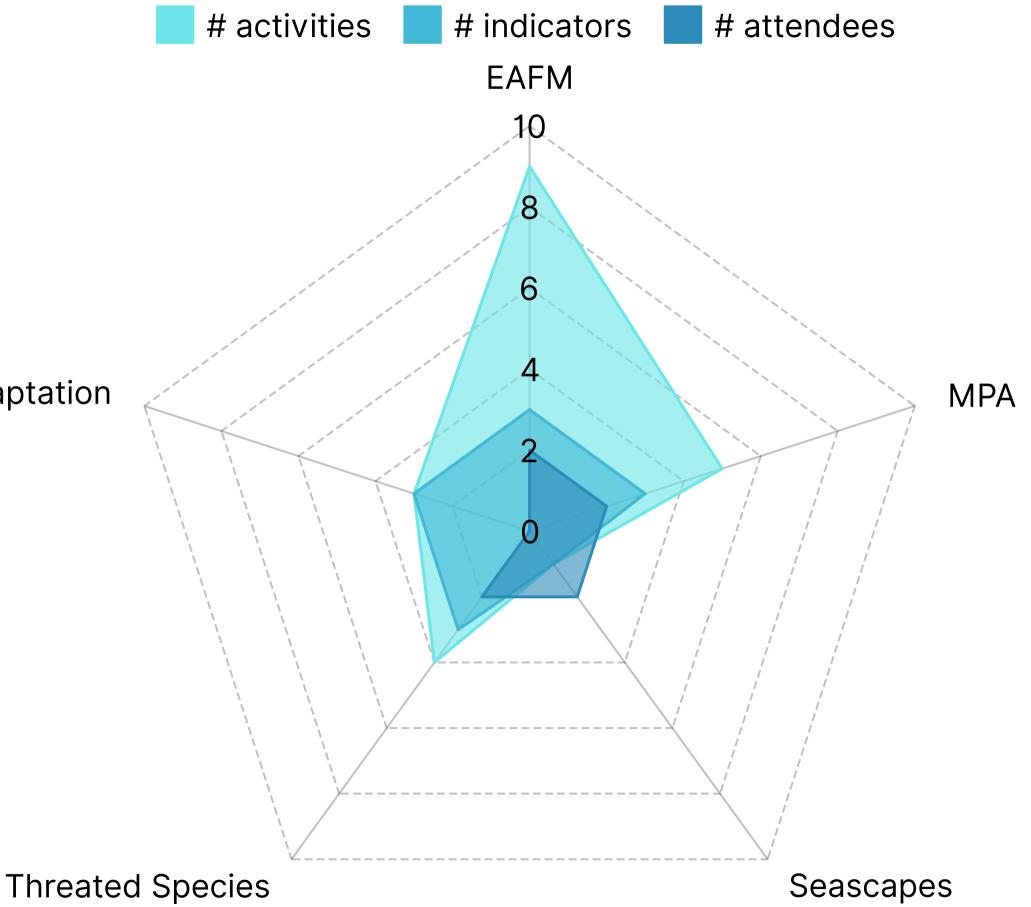




M&E for Activities | Human resources





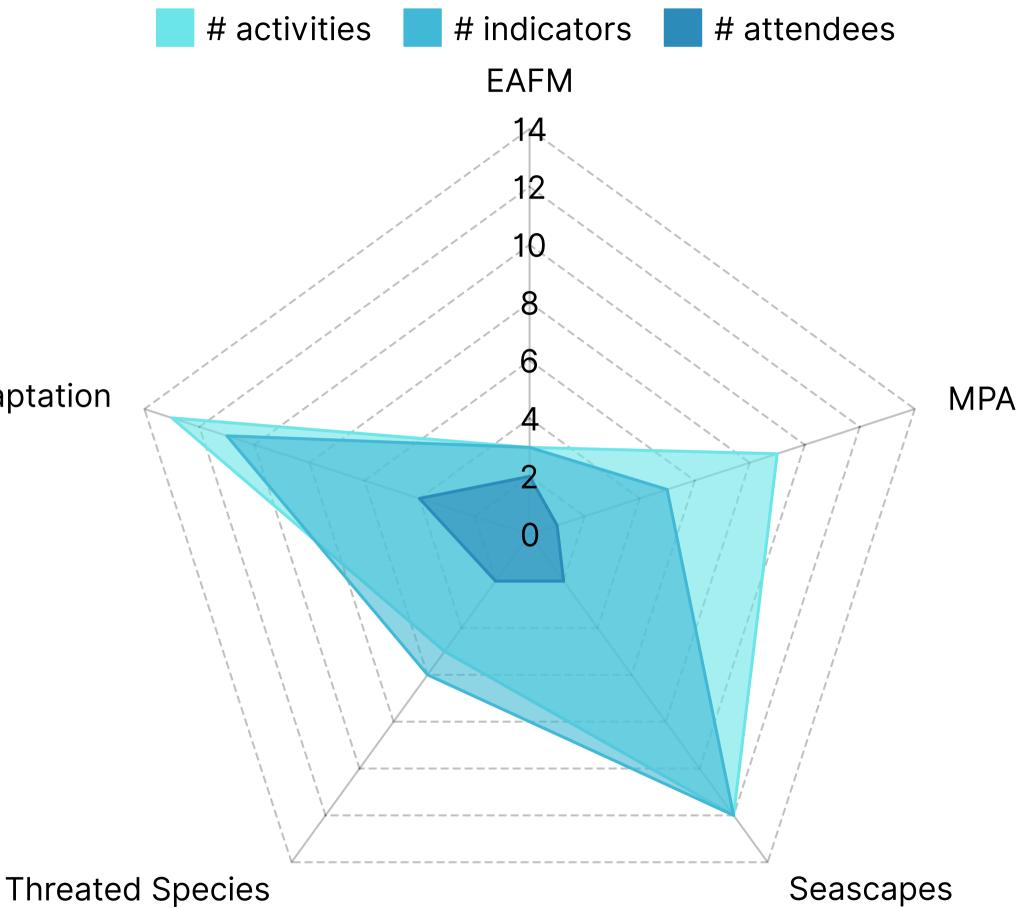


M&E for Activities | Human resources



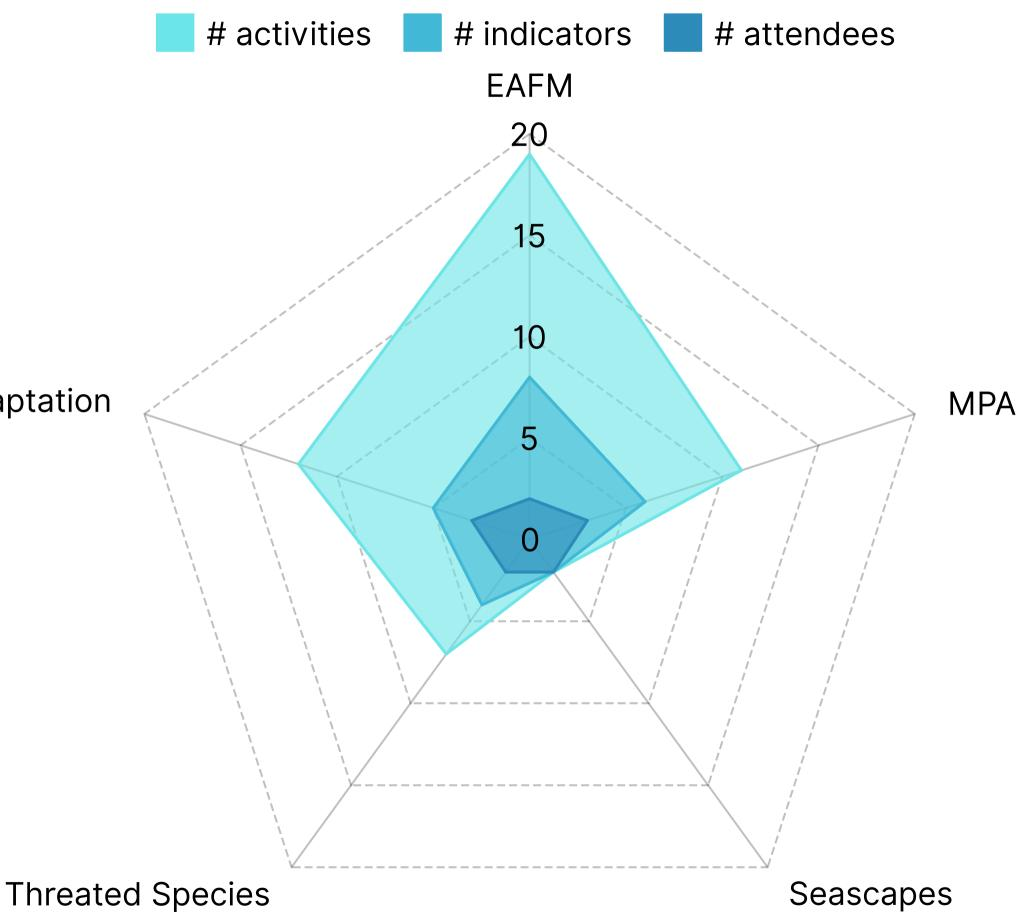
## Solomon Islands







Timor Leste



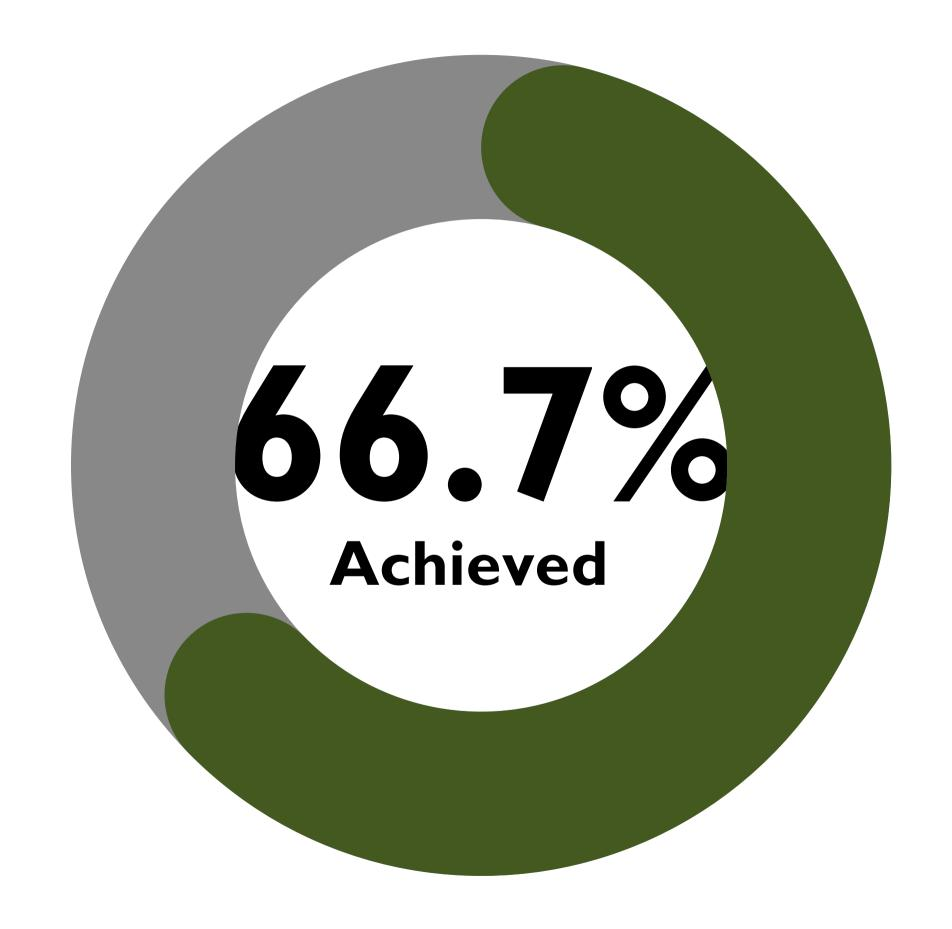
Climate Change Adaptation

M&E for CCA Policy

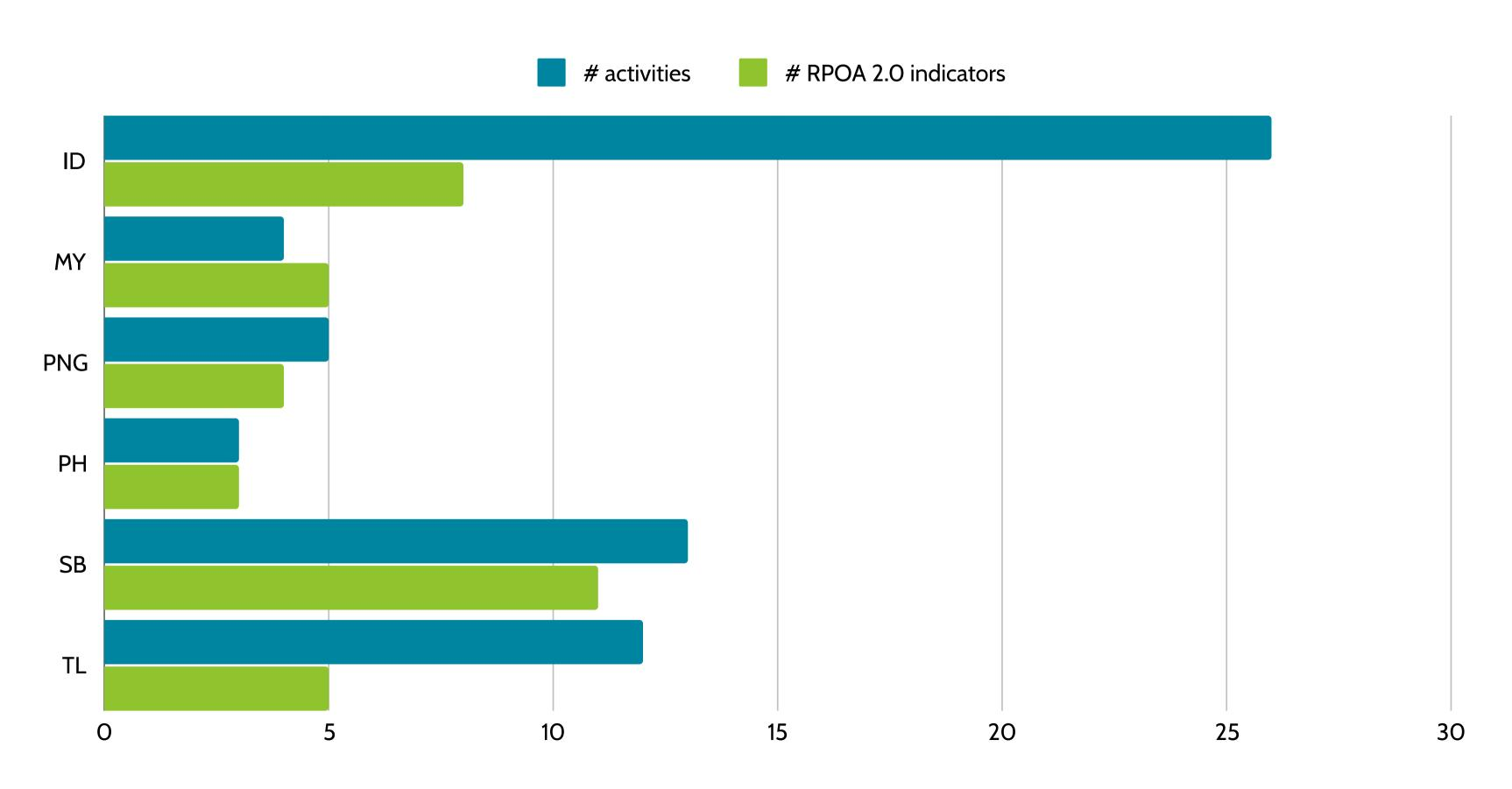
#### Indonesia

Regulation of The President of The Republic of Indonesia No.98/2021 about The Implementation of Carbon Pricing to Achieve The Nationally Determined Contribution Target and Control Over GreenHouse Gas Emission in The National Development	2021	Endorse	4/5
Climate Resilient Development (PBI)	2021	Endorse	3/5
Regulation of Ministry Environment and Forestry P.4 /2021 about Climate Community Program	2021	Endorse	2/5
Regulating of Ministry Marine and Fisheries No.P.28/2021 about Implementation of Marine Spatial Planning	2021	Endorse	2/5
Roadmap NDC on Adaptation	2022	Publish	4/5
Adaptation Communication	2022	publish/submit ted to UNFCCC	2/5

RPOA 2.0
33 CCA
Indicators



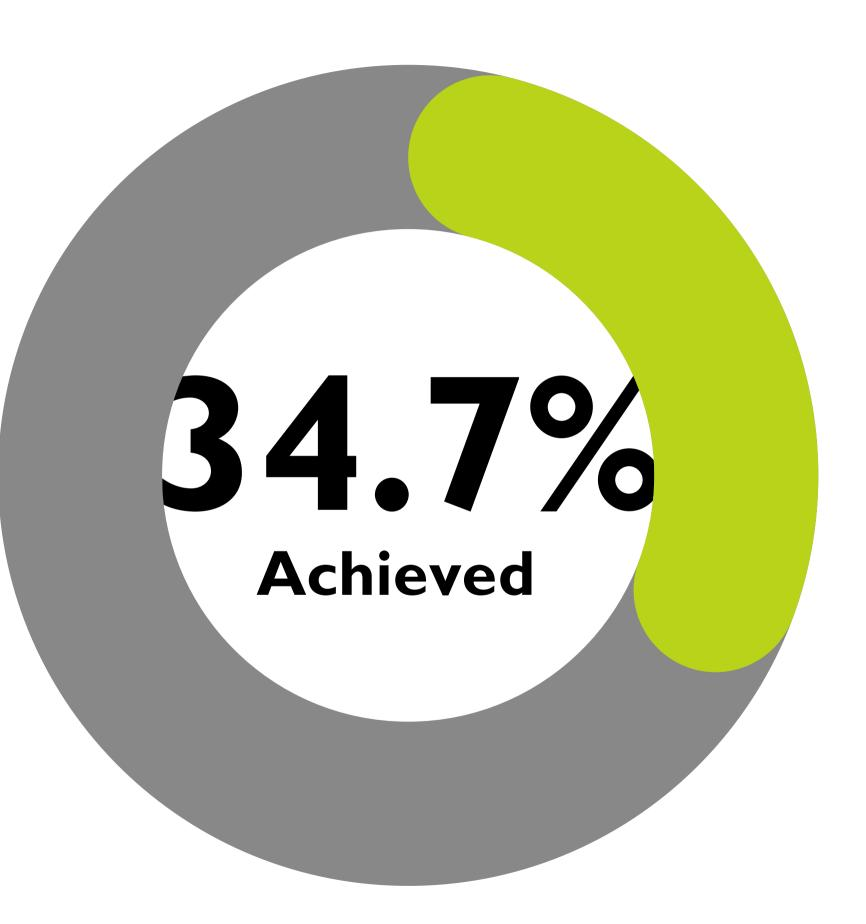
#### CCA-related SOM-18 updates from the CT6



RPOA 2.0

Total 75 EAFM

Indicators



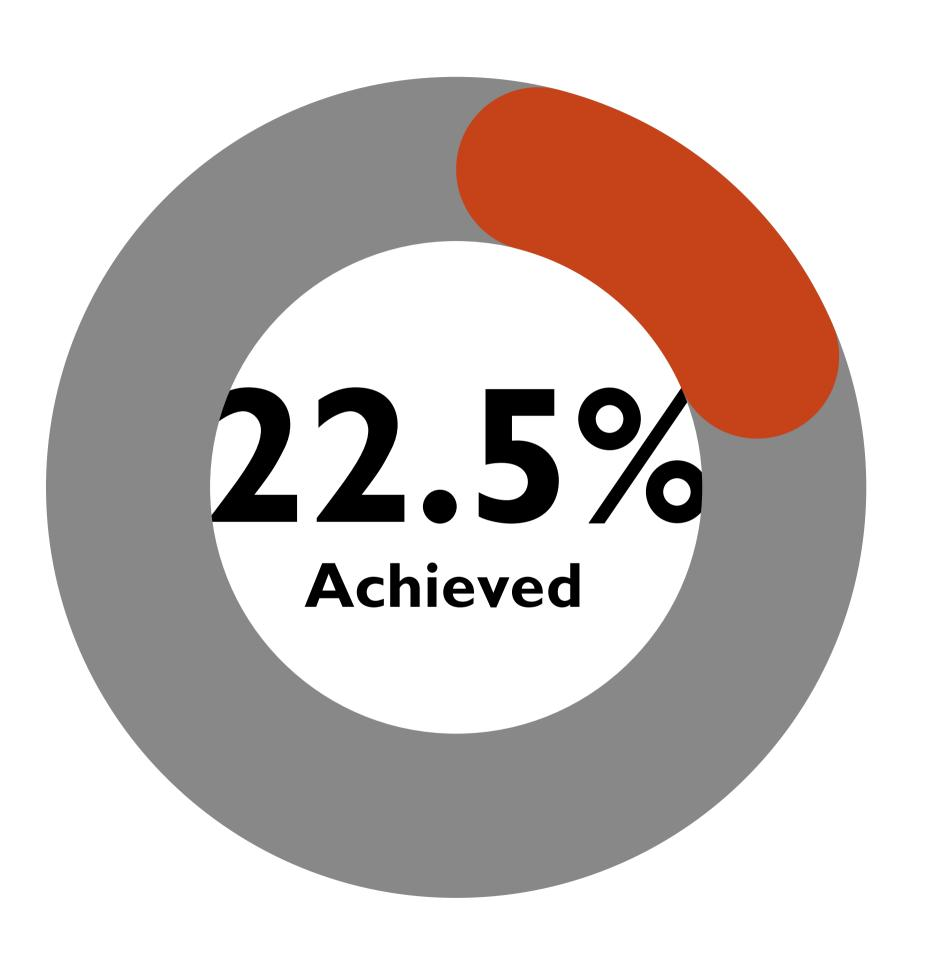
#### EAFM-related SOM-18 updates from the CT6



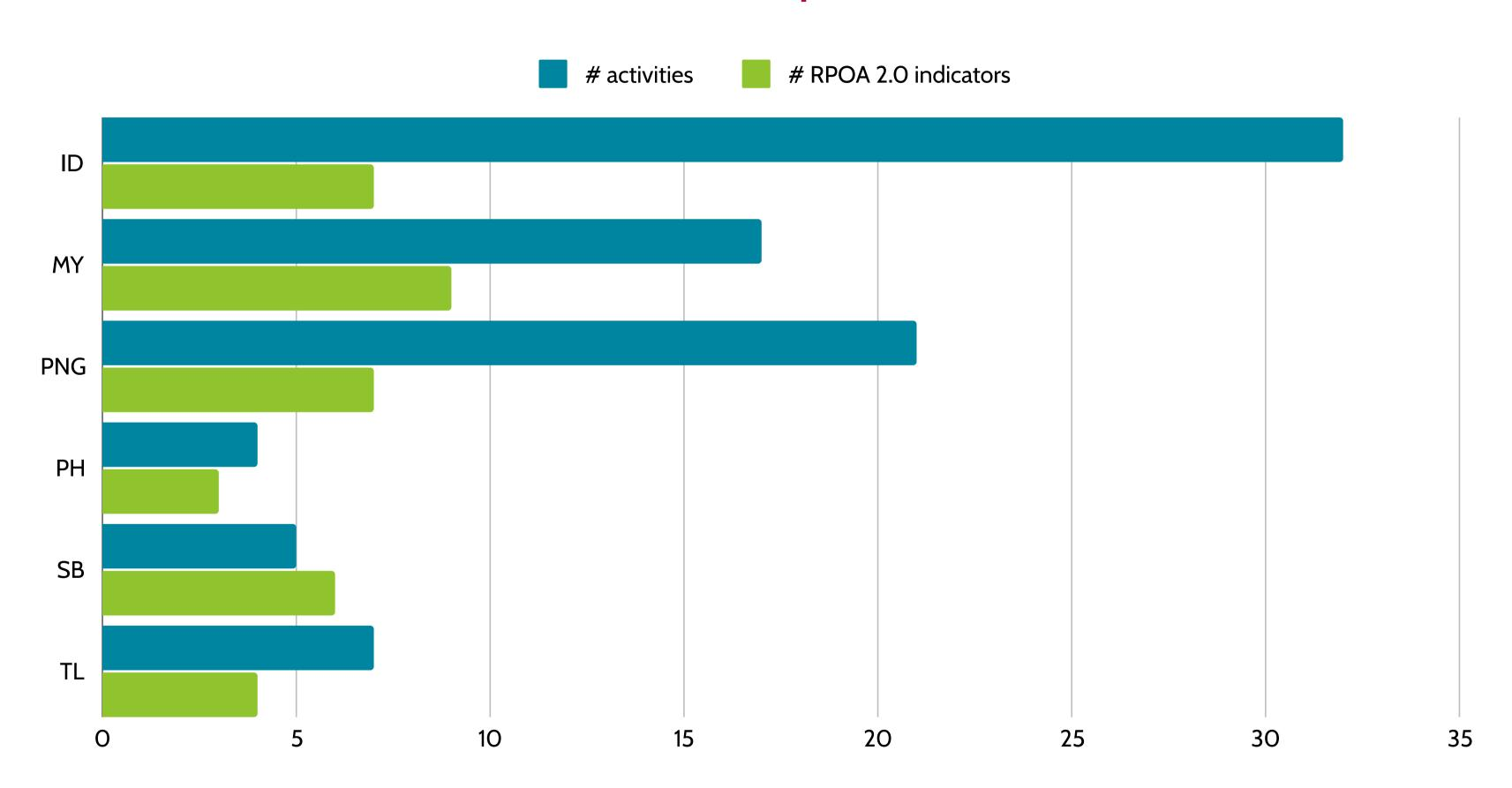
RPOA 2.0

Total 80
Threatened
Species

Indicators



#### TS-related SOM-18 updates from the CT6

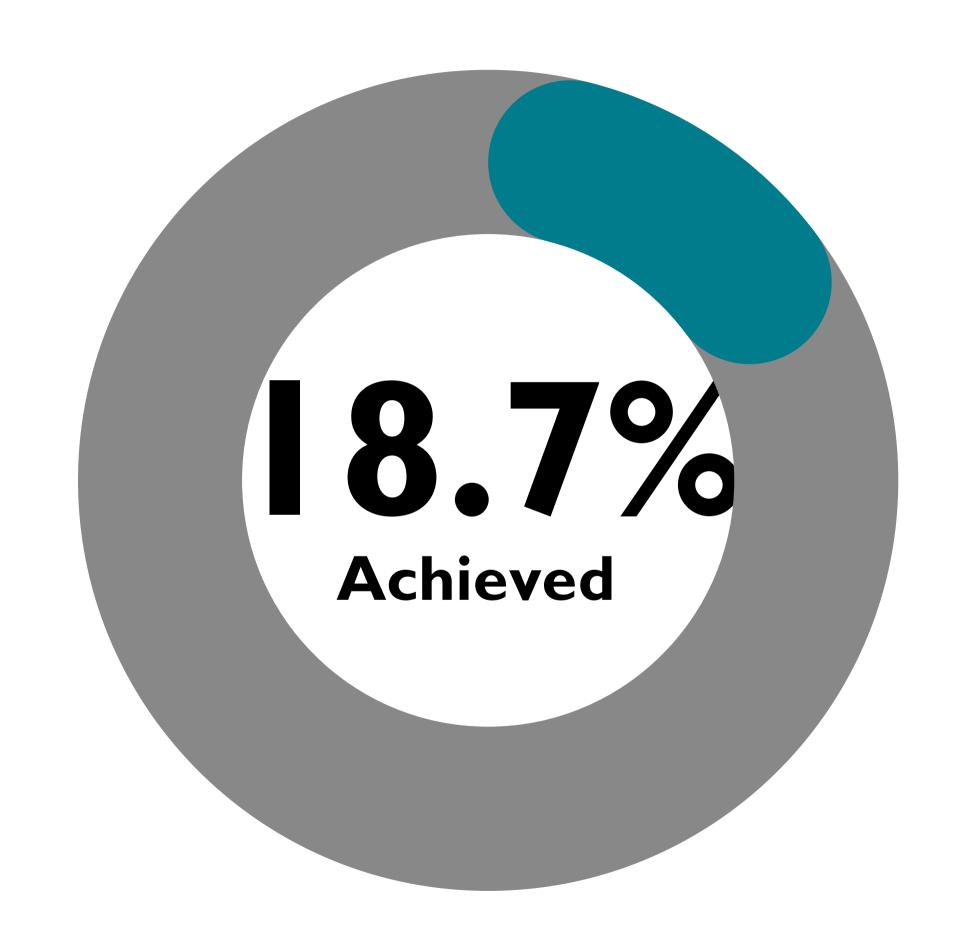


RPOA 2.0

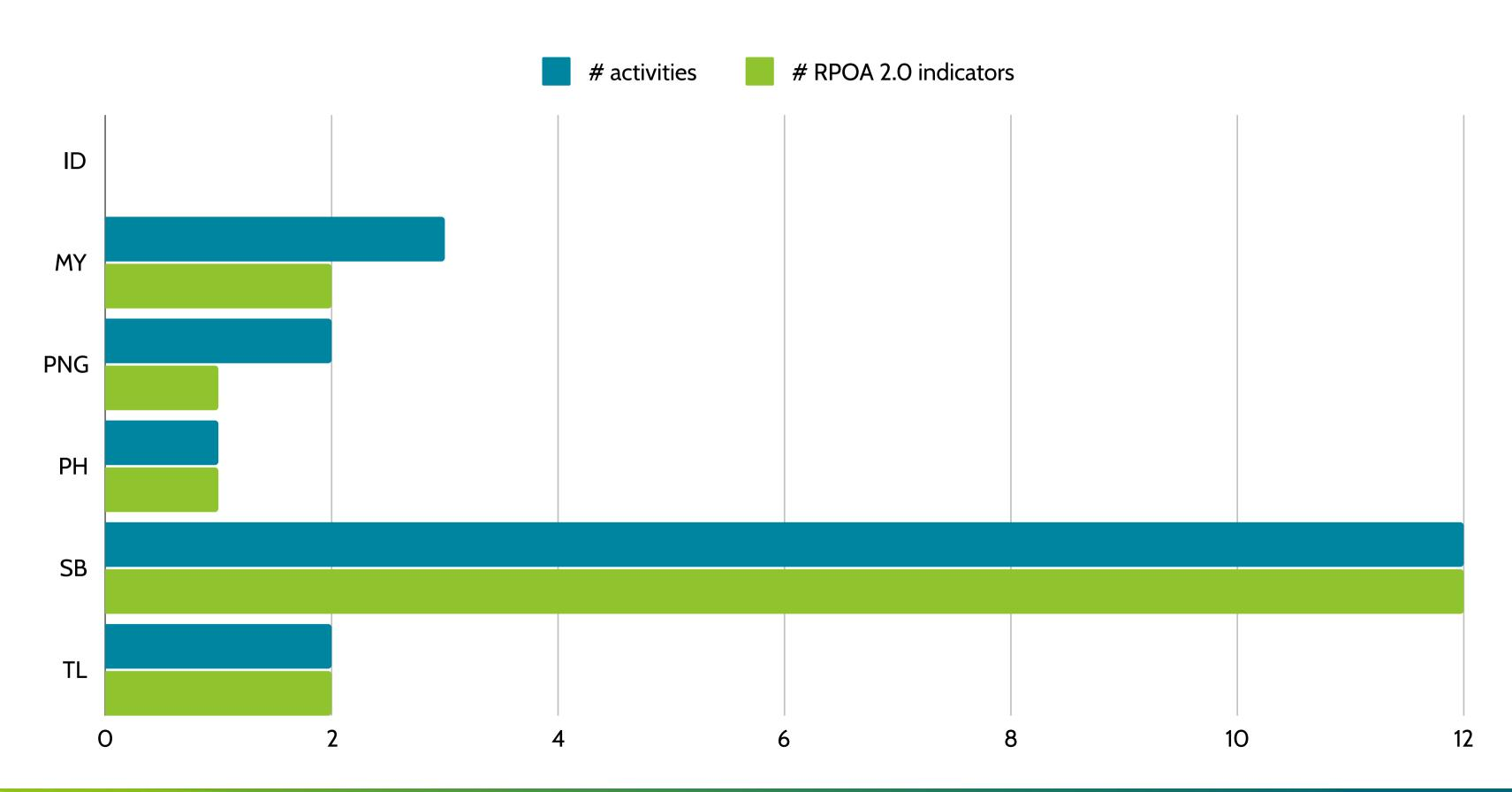
Total 75

Seascapes

Indicators

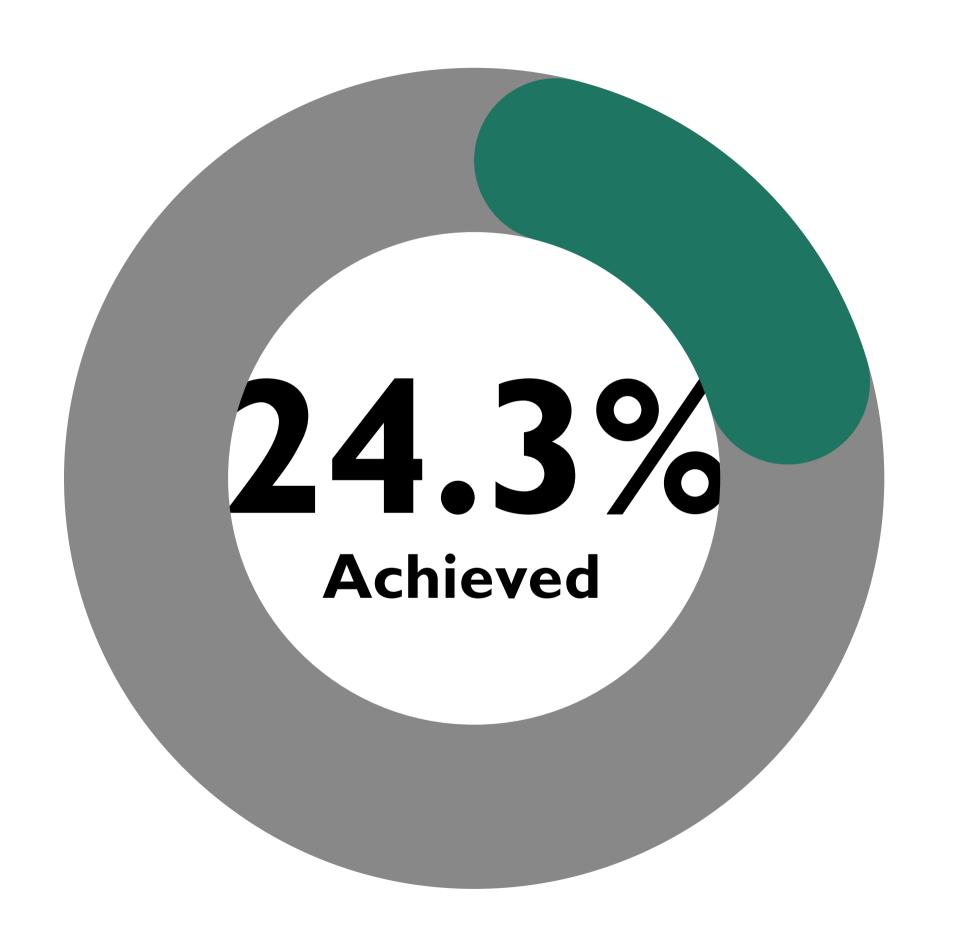


#### Seascape-related SOM-18 updates from the CT6

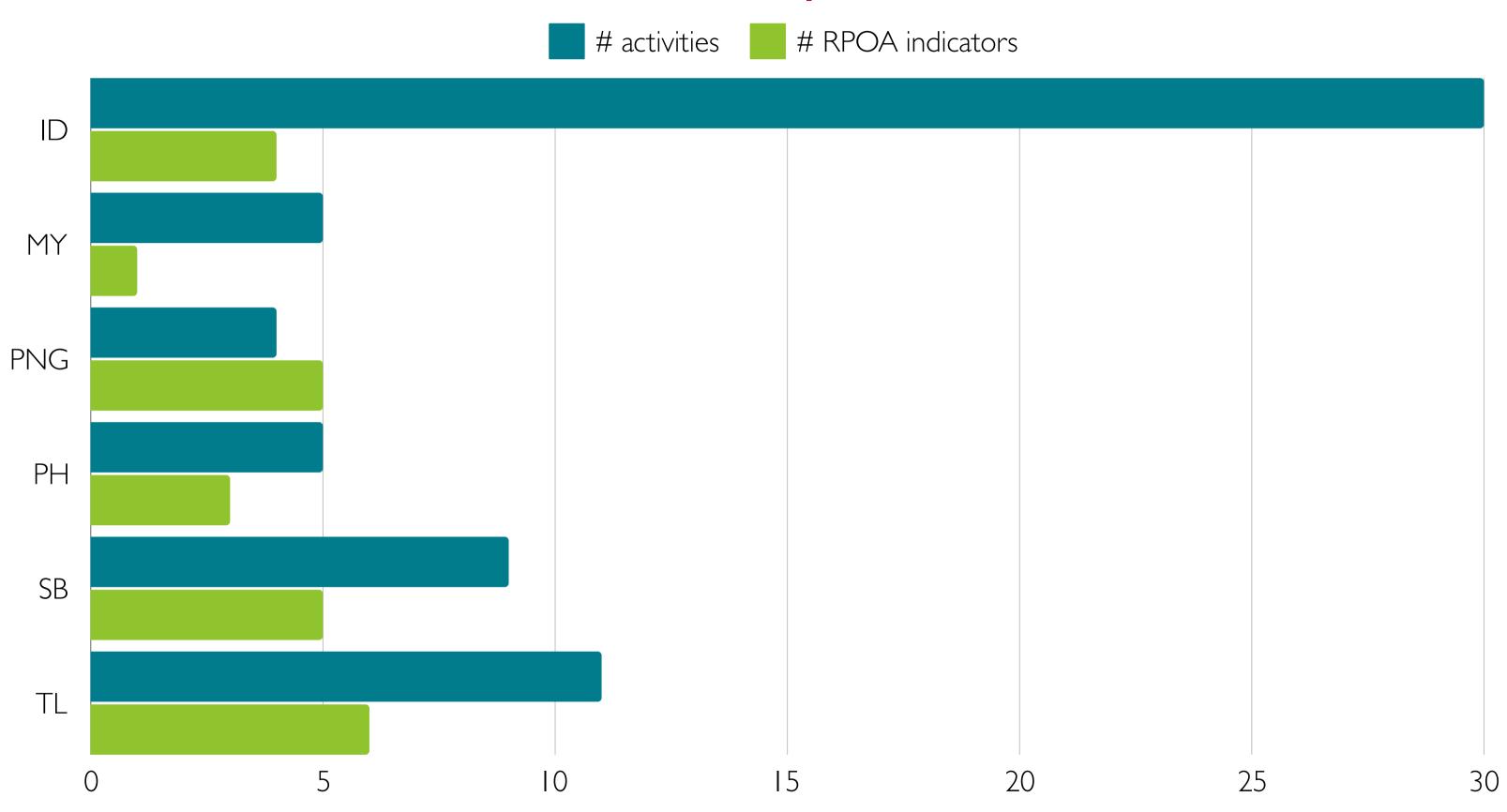


# 17/71 MPA

# Indicators




#### MPA-related SOM-18 updates from the CT6



# Evaluation Report

### Per TWG

EAFM	26/75
MPA	17/71
Seascapes	14/75
Threatened Species	18/80
CCA	22/33



## 7 Targets

## 17 Regional Activities

TARGET A2: Threatened Species	A2.2: Effectively address and combat illegal wildlife trade, including increased regional collaboration and improved monitoring efforts, in the Coral Triangle region			
TARGET A3: Fisheries	A3.1: Build on existing sub-regional groupings and implement transboundary actions in support of addressing IUU fishing in the CT Region			
TARGET B3: Climate- resilient communities	B3.1: Improve capacity in generating and reporting information on Climate Change risks			

# Objective A

Target Output Indicator A2.2	# of CT6 countries have adopted legislations, administrative and policy frameworks to improve conservation/protection status.
Outcome Indicator A1.1.1	Increase # of Collaboration agreements, memoranda of understanding, regional/international/strategic partnerships to support regional and national conservation and management actions in the Priority Seascapes and CTMPAS.  Increase # of successful programs/projects/ initiatives and to strengthen regional and national conservation and management actions on coastal and marine ecosystems (coral reefs, mangroves, and seagrass beds).

### Objective A

Target Output Indicator A1.2

·Increasing number of appropriate regulations, communications, and other relevant strategies for a more resilient and/or effectively managed coral reefs, mangroves and seagrass beds by 2030, compared to the 2020 baseline.

•# of funding strategies developed and implemented for protection of coral reefs, seagrass beds and mangroves in each CT6 country by 2030, compared to the 2020 baseline.

# of communication strategies developed and implemented for protection of coral reefs, seagrass beds and mangroves in each CT6 country by 2030, compared to the 2020 baseline.

### Objective B

Target Output Indicator B3.1.4

·# of courses or trainings designed for governments, coastal communities and other relevant stakeholders in response to climate change impacts to strengthen levels of adaptive capacity of CT6, by 2030.

·# of community-resilient and adaptation programs implemented to strengthen levels of adaptive capacity of CT6 coastal communities and local governments, by 2030.

Amount of climate-financing/ investments for coastal communities by the partners to strengthen levels of adaptive capacity of CT6 coastal communities and local governments, by 2030.

### Objective C

Target Outcome Indicator C1.1

# of reports (work and financial plans) captures that the CTI-CFF Regional Secretariat is strengthened (via Good governance, effective leadership and productive strategic partnerships) to effectively take the lead in coordinating the implementation and monitoring of RPOA 2.0 with CT6 and Partners, aligning with the CT6 National Plans of Action (NPOAs) and other relevant international platforms and initiatives.

·# of joint communique/reports to high level international and regional platforms such as UNFCCC COP, CBD COP, SDG meetings, Paris Agreement, CMS, Ramsar, MarPol, UNCLOS, PSM, CITES etc.

# of Working Groups coordinated/facilitated by RS in the implementation and monitoring of RPOA 2.0, in considering and taking into account the CT6 National Plans of Action (NPOAs) and other relevant international platforms and initiatives.

# Thank you!

Coordination <u>michael.tampongangoy@cticff.org</u>
Data <u>cristel.amarillo@cticff.org</u>
Activity proposals corzzierrah.posala@cticff.org